
Automatic Stainless Steel Shower Panels SLSN 01E, SLSN 02E, SLSN 02ET





Chraracteristics



- hygienic flush
- vandalproof
- stainless steel wall hung shower panels with integrated infra-red electronics
- with possibility to set an angle of water
- SLSN 01E is destined for cold or premixed water
- SLSN 02E is destined for cold and hot water, temperature is regulated by mixer
- SLSN 02ET is destined for cold and hot water, temperature is regulated by thermostatic mixer
- safety fuse against scalding (SLSN 02ET)
- water starts to flow immediately after entrance of user to the active range of sensor
- water stops flowing after adjustable flowing time (can be set in 0,25 - 7,75 s), standard 3 s
- function of automatic water stop after 5 minut of continuous flow
- monitoring of battery capacity (for models with index B)
- START/STOP program
- parameter adjustment using by the remote control SLD 03
- material AISI 304
- brushed finish

Dimensions

A 02 220

- 1 water supply (male thread G 1/2")
- 2 shower head
- 3 sensor

Technical Specification

Operating voltage

■ SLSN 01E, SLSN 02E, SLSN 02ET 24 V DC SLSN 01EB, SLSN 02EB, SLSN 02ETB 6 V

Power input

operating by 24 V DC 7 W operating by 6 V 3 W

Battery life

4 pcs. AA alkaline batteries approx. 2 years 1,5 V, 2700 mAh (100 uses per day)

Active range

standard Recommended flow pressure

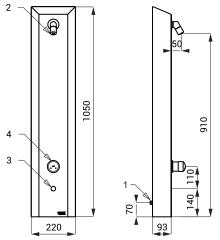
Rate of flow

Water inlet

0,27 - 0,35 m 0,1 - 0,6 MPa 12 l/min. (inf. data) male thread

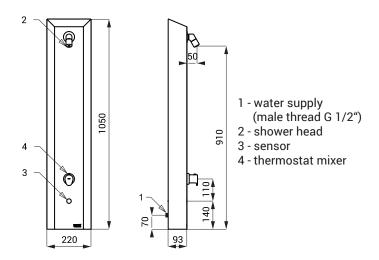
G 1/2"

SLSN 01E



- 1 water supply (male thread G 1/2")
- 2 shower head
- 3 sensor
- 4 mixer

Automatic Stainless Steel Shower Panels



SLSN 02ET

Supply Specification

SLSN 01E - Supply No. 92011 stainless steel shower panel with electronics, electromagnetic valve (1 pc.), connecting SLSN 01EB - Supply No. 92013 hoses, angle valve with filter (1 pc.), 4 pcs. AA alkaline batteries 1,5 V, 2700 mAh (SLSN 01EB)

SLSN 02E - Supply No. 92021 stainless steel shower panel with electronics, electromagnetic valve (1 pc.), mixer,

SLSN 02EB - Supply No. 92023 connecting hoses, angle valve with filter and check valve (2 pcs.), 4 pcs. AA alkaline batteries 1,5 V, 2700 mAh (SLSN 02EB)

SLSN 02ET - Supply No. 92022 stainless steel shower panel with electronics, electromagnetic valve (1 pc.), thermostatic SLSN 02ETB - Supply No. 92024 mixer, connecting hoses, angle valve with filter and check valve (2 pcs.), 4 pcs. AA alkaline batteries 1,5 V, 2700 mAh (SLSN 02ETB)

Reccommended Accessories

SLZ 01Y
 Supply No. 05012 power supply 24 V DC for operating of max. 5 pcs. of showers
 SLZ 01Z
 Supply No. 05011 power supply 24 V DC for operating of max. 9 pcs. of showers
 SLZ 04Y
 Supply No. 05042 power supply 24 V DC for DIN rail, for operating of max. 5 pcs. of showers
 Supply No. 05041 power supply 24 V DC for DIN rail, for operating of max. 9 pcs. of showers
 Supply No. 10049 power supply 24 V DC for DIN rail, for operating of max. 15 pcs. of showers

SLZ 06 - Supply No. 05060 power supply 24 V DC for operating of max. 1 pc. of shower

SLD 03 - Supply No. 07030 remote control for an adjustment of parameters

SLT 04 - Supply No. 09040 thermostatic valve 3/4", rate of flow 28 l/min by the pressure 0,1 MPa
SLT 05 - Supply No. 09050 thermostatic valve 1/2", rate of flow 42 l/min by the pressure 0,1 MPa
SLA 36 - Supply No. 06360 set of 4 pcs. alkaline batteries AA, 1,5 V, 2700 mAh (for models with index B)