# Stainless Steel Token Shower Panels SLZA 28, SLZA 29, SLZA 29T



 $(\mathbf{n})$ 





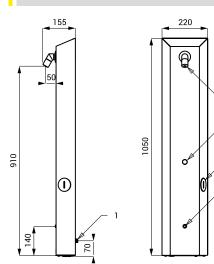


SLZA 28

SLZA 29

SLZA 29T

#### Dimensions



## Characteristics

- hygienic flush
- stainless steel token wall hung shower panels
- SLZA 28 is destined for cold or premixed water
- SLZA 29 is destined for cold and hot water, temperature is regulated by mixer
- SLZA 29T is destined for cold and hot water, temperature is regulated by thermostatic mixer
- safety fuse against scalding (SLZA 29T)
- after inserting a token SLZA 52 in to the panel, system reacts on the push of the mechanical button by inmediate water flow
- system reacts on the push of the button by immediate water flow and 10 red diods light on, gradual lighting off count down the shower time
- the user can start and stop the water directly in the shower
- 30 % of the time paid before the end of the water supply, the user is notified by interruption of the water flow
- parameters adjustment using by the remote control SLD 04
- material AISI 304
- brushed finish

#### **Technical Specification**

#### **Operating voltage**

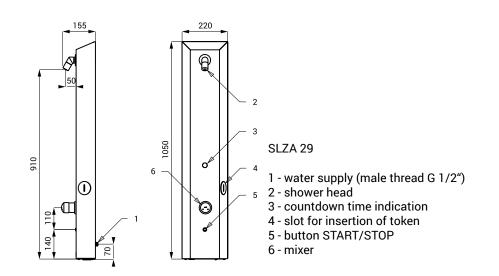
SLZA 28, SLZA 29, SLZA 29T
Power input
operating by 24 V DC
Recommended flow pressure
Rate of flow

7 W 0,1 - 0,6 MPa 9 I/min. (inf. data) male thread G 1/2"

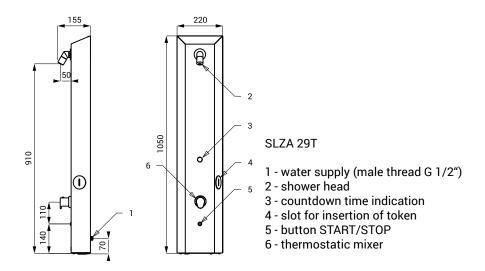
24 V DC

Water inlet

- SLZA 28
- <sup>5</sup> 1 water supply (male thread G 1/2")
  - 2 shower head
  - 3 countdown time indication
  - 4 slot for insertion of token
  - 5 button START/STOP



**Stainless Steel Token Shower Panels** 



### **Supply Specification**

SLZA 28	-	 stainless steel shower planel with electronics, shower head with a possibility to set an angle of water flow, electromagnetic valve (1 pc.), connecting hoses, angle valve with filter (1 pc.)
SLZA 29	-	 stainless steel shower planel with electronics, shower head with a possibility to set an angle of water flow, electromagnetic valve (1 pc.), mixer, connecting hoses, angle valve with filter and check valve (2 pcs.)
SLZA 29T	-	 stainless steel shower planel with electronics, shower head with a possibility to set an angle of water flow, electromagnetic valve (1 pc.), thermostatic mixer, connecting hoses, angle valve with filter and check valve (2 pcs.)

#### **Recommended Accessories**

SLZA 52	-	Supply No. 88520 set of 50 pcs. of plastic tokens
SLZ 01Y	-	Supply No. 05012 power supply 24 V DC for operating of max. 5 pcs. of showers
SLZ 01Z	-	Supply No. 05011 power supply 24 V DC for operating of max. 9 pcs. of showers
SLZ 04Y	-	Supply No. 05042 power supply 24 V DC for DIN rail, for operating of max. 5 pcs. of showers
SLZ 04Z	-	Supply No. 05041 power supply 24 V DC for DIN rail, for operating of max. 9 pcs. of showers
SLZ 04X	-	Supply No. 10049 power supply 24 V DC for DIN rail, for operating of max. 15 pcs. of showers
SLZ 06	-	Supply No. 05060 power supply 24 V DC pro max. 1 pc. of shower
SLD 04	-	Supply No. 07040 remote control for an adjustment of parameters
SLT 04	-	Supply No. 09040 termostatic valve 3/4", rate of flow 28 l/min by the pressure 0,1 MPa
SLT 05	-	Supply No. 09050 termostatic valve 1/2", rate of flow 42 l/min by the pressure 0,1 MPa