Stainless Steel Drinking Fountains SLUN 43C, SLUN 43CS



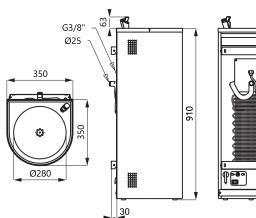


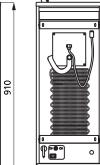


SLUN 43C

SLUN 43CS

Dimensions





Characteristic

- stainless steel floor standing drinking fountain with self closing drinking spout and cooler (SLUN 43C)
- stainless steel floor standing drinking fountain with self closing drinking spout and bottle filler, cooler (SLUN 43CS)
- cooler temperature range 4 10 °C
- mounting to the wall
- water flow regulation on drinking spout and bottle filler
- filled with expanded polyurethane (to avoid dents and typical metal noise)
- material stainless steel AISI 304 (1.4301)
- inner bowl polished finish, apron brushed finish

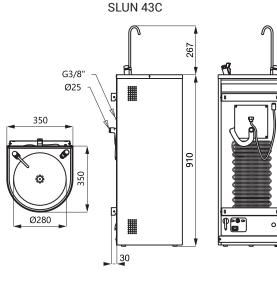
Technical Specification

Dimensions

 SLUN 43C SLUN 43CS Weight SLUN 43C SLUN 43CS **Operating voltage Power input Recommended flow pressure** Rate of flow Water inlet

973 x 350 x 350 mm 1177 x 350 x 350 mm

22,06 kg 17,2 kg 230 V AC 55 W 0,15 - 0,25 MPa 1,4 l/min. (inf. data) male thread G 1/2"



SLUN 43CS

Supply Specification

SLUN 43C - Supply No. 83438 SLUN 43CS - Supply No. 83439 stainless steel drinking fountain, self closing drinking spout, bottle filler (SLUN 43CS), cooler, siphon, mounting set, flexible cable with plug for wall socket, 230 V AC, 50 Hz