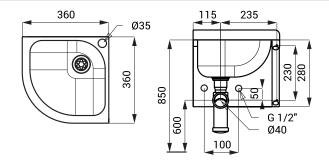




Characteristics

- stainless steel wall hung corner washbasin
- without a tap hole (could be made to order)
- material AISI 304
- brushed finish

Dimensions



Supply Specification

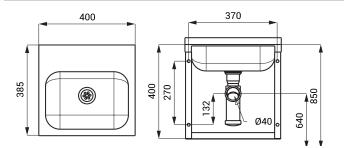
SLUN 11 - Supply No. 93110 stainless steel corner washbasin, siphon, mounting set

SLUN 13

Characteristics

- stainless steel wall hung washbasin
- without a tap hole (could be made to order)
- material AISI 304
- brushed finish

Dimensions



Supply Specification

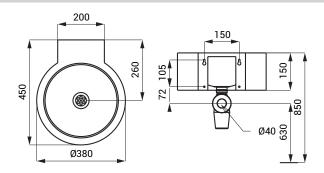




Characteristics

- stainless steel wall hung washbasin
- without a tap hole (could be made to order)
- material AISI 304
- brushed finish

Dimensions



Supply Specification

SLUN 17 - Supply No. 93170 stainless steel washbasin, siphon, mounting set